

LSM1610S3 mtu



Standby Powered by MTU

50 Hz

50HZ



Water-cooled



Three Phase



Diesel

Model		LSM1610S3 (Standby powered by MTU)
Standby Power	kVA	1800
	kw	1440
Frequency	Hz	50
Voltage	V	230/400
Rated speed	rpm	1500
Fuel Consumption 100% Load	g/kw.h	189
Fuel Consumption 75% Load	g/kw.h	195
Fuel Consumption 50% Load	g/kw.h	203

LEES MTU diesel generators have a wide power range from 650~3300kVA. The generators are built for the best quality, efficiency and environment protection. Favorable in high-end market, used as emergency power for power station, airport, skyscapers, data center, jumbo factories and etc.

MTU Daimler - Benz Group of Companies, is the world's leading diesel engine manufacturer. LEES MTU diesel high-power generator sets, powered by MTU electronic injection diesel engine, which will get 24 hour engine technical, after sale, parts support from more than 650 MTU dealers and service agents around the globe.

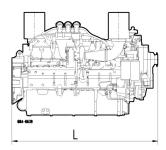


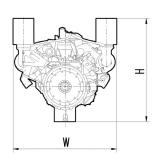
MTU-C-3D engine → Model: 12V4000G23



MTU-C-3D Engine: 12V4000G23			
Air intake system	Turbo, Air/Air Cooling		
Fuel system	Electronic Fuel Injection System		
Cylinder arrangement	12 in V		
Displacement	57.2L		
BorexStroke	170X210mm		
Compression ratio	16.5:1		
Rated RPM	1500		
Governor	ADEC		
Exhaust gas flow	264m₃/min		
Exhaust temperature	460℃		
Max. back pressure	8.5kPa		
Max. intake restriction	5kPa		
Burning capacity	108m₃/min		
Total oil capacity	260L		
Total coolant capacity	200L		
Max. water temperature	104℃		

Engine	Dimension (LxWxH) mm	Dry Weight (kg)
12V	1882x1580x1585	2490
16V	2226x1580x2015	3150
18V	2400x1780x2015	3500







STAMFORD Alternator Model: S7L1D-D4

Main features:

- 12 wire reconnectable stator/terminal arrangement
- Easy access for installation and maintenance
- 2/3 pitch winding as standard, to avoid excessive neutral currents
- Class H insulation with severe environmental protection as standard
- Built to conform with all leading industrial and marine standards
- 460 AVR as standard with 1.5% regulation and 2 phase sensing
- IP23 as standard



STAMFORD Alternator: S7L1D-D4			
Number of phase	3		
Connecting type	3 Phase 4 Wire, "Y" type connecting		
Number of bearing	1		
Protection grade	IP23		
Exciter type	Brushless, self-exciting		
Insulation class, Temperature rise	H/H		
Telephone Influence Factor (TIF)	<50		
THF	<2%		
Voltage Regulation, Steady state	≤±1%		
Alternator capacity	1650kVA		
Alternator efficiencies	96.2%		
Air cooling flow	2.69m³/s		

Alternator options			
LEROY® SOMER	LSA52.3S5		



Deepsea control module Model: 7320



The DSE7320 is an Auto Mains (Utility) Failure Control Module suitable for a wide variety of diesel or gas genset applications.

Monitoring an extensive number of engine parameters, the modules will display warnings, shutdown and engine status information on the back-lit LCD screen, illuminated LEDs, remote PC and via SMS test alerts (with external modem).

The DSE7320 will also monitor the mains (utility) supply. The modules include USB, RS232 and RS485 ports as well as dedicated DSENet terminals for system expansion.



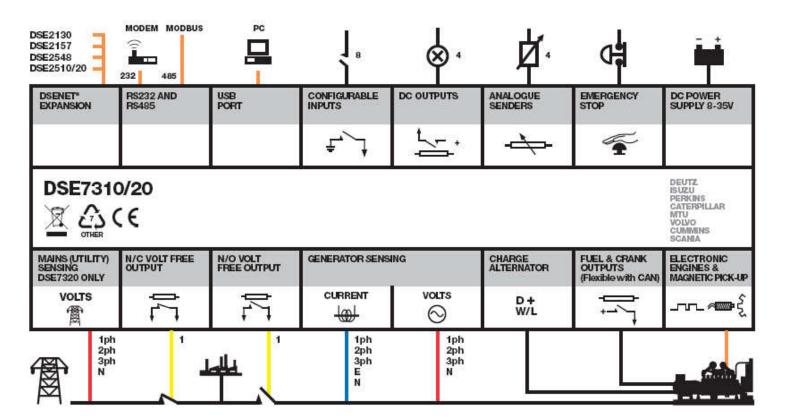
Key Features:

- 4-line back-lit LCD text display
- Five key menu navigation
- Front panel editing with PIN protection
- LED and LCD alarm indication
- Customisable status screens
- Power save mode
- Support for up to three remote display units
- 9 configurable inputs
- 8 configurable outputs
- Flexible sender inputs
- Configurable timers and alarms
- 3 configurable maintenance alarms
- Multiple date and time scheduler
- Configurable event log (250)
- Control logic facilities
- Easy access diagnostic page
- CAN and Magnetic Pick-up / Alt. Sensing
- Fuel usage monitor and low fuel alarms
- Charger alternator failure alarm
- Manual speed control
- Manual fuel pump control

- Engine exerciser
- "Protectons disabled" feature
- kW overload protection
- Power monitoring
- Load switching (load shedding and dummy load outputs)
- Automatic load transfer
- Unbalanced load protection
- Independent Earth Fault trip
- USB connectivity
- Backed up real time clock
- Fully configurable via DSE Confugurable Suite PC sofeware
- Configurable display languages
- Remote SCADA monitioring via DSE Configuration Suite PC sofeware
- User selectable RS232 and RS485 communications
- SMS Messaging (addtiional external modem required)
- Additional display screens to help with modem diagnostics
- DSENet expansion compatible
- Integral PLC editor



Deepsea control module Model: 7320









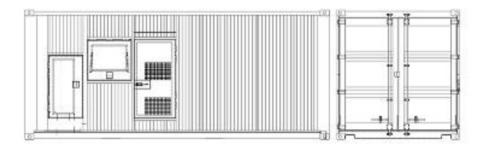




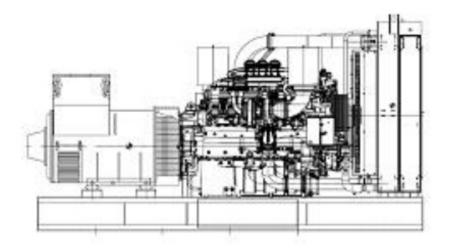





Overview dimension



LSM1610S3 (Silent type)				
Configuration	L= Length (mm)	W= Width (mm)	H= Higth (mm)	Gross Weight (kg)
Enclosed set		ISO 40'ft HQ		17600





LSM1610E3 (Open type)				
Configuration	L= Length (mm)	W= Width (mm)	H= Higth (mm)	Gross Weight (kg)
Open set	6000	2700	3400	11600



Generating Sets Standard and Optional Features

Engine:

- 4-stroke, water-cooled diesel engine
- Standard air filter
- Standard fuel filter
- Standard oil filter
- Oil temperature sensor
- Low coolant level sensor
- 24V electrical system
- Radiator with blowing fan
- Industrial silence
- Fuel water separator (optional)
- Water jacket heater (optional)

Alternator:

- Class H insulation
- IP23 Protection
- Automatic Voltage Regulator (AVR)
- PMG excitation
- Single bearing alternator
- Stamford alternator

Electrical system:

- DSE 7320 control module
- Maintenance-free and anti-explosion battery
- Standard breaker
- ABB breaker (optional)

- ATS (optional)
- Battery charger (optional)
- GMS monitoring (optioanl)

Packing:

- Engine manual
- Alternator manual
- Gensets operation and maintenance manual
- Tool kit

Baseframe:

- Forklift pockets
- Pulling slots
- Earth wire protection
- Built-in anti vibration mountings
- Fuel outlet value
- Standard 8 hours fuel tank
- Enlarged 24 hours fuel tank (optional)
- Separated fuel tank (optional)

Canopy:

- Weatherproof & sound-attenated canopy
- Sound-absorbing material
- Lifting lug
- Emergency stop button
- Inside silencer

Contact your distributor / dealer for more information

WUXI LEES POWER COMPANY LIMITED

NO.312 Highway, Luoshe Town, Wuxi, China, 214000

Tel: 86-510-85166446 MP: 86-13771487360 Web:<u>www.leespower.com</u> Email: <u>lees@leespower.com</u>

