

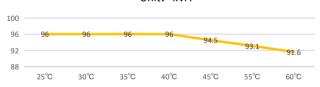


	MODEL		LSC96S3-6
Power Pf.0.8	Standby	kVA	96
		kW	77
	Prime	kVA	84
		kW	68
	Frequency	Hz	60
	Voltage	V	208/120; 220/127; 416/240; 440/254; 480/277


Temperature (Celsius) Derate Curves
Unit: kVA

rpm

1800



Altitude (meters) Derate Curves
Unit: kVA



LEES generator sets meet the standards of ISO9001, CE, BS5000, ISO 8528, ISO 3046, IEC 60034, NEMA MG-1.22.

Standard reference Conditions:

Rated speed

Standard reference condition 25° C (77° F) air inlet temp, 100m (328ft) A.S.L 30% relative humidity. Fuel consumption data with diesel fuel with specific gravity of 0.85 and conforming to BS 2869: 1998, Class A2.



Standard Features

- >LEES Power provides one-source responsibility for the generating system and accessories.
- >The generator set and its components are prototype-tested, factory-built, and production-tested.
- >The 60Hz generator set offers a AUS 2012 listing and CE 2015 listing.
- >The generator set complies with ISO 8528-5, Class G3 requirements for transient performance.
- >The generator set accepts rated load in one step.
- ➤The 60Hz generator set engine is certified by the Environmental Protection Agency (EU or MEP) to conform to EU2、EU3 nonroad emissions regulations.(≤560KW)
- ➤A one-year limited warranty covers all systems and components. Two-, five-, and ten-year extended warranties are also available.

Generator Features

- >The brushless, rotating-field generator has broadrange reconnectability.
- >The pilot-excited, permanent-magnet generator (PMG) provides superior short-circuit capability
- Controllers are available for all applications. See controller features inside.
- >The low coolant level shutdown prevents overheating (standard on radiator models only)
- ➤Integral vibration isolation eliminates the need for under-unit vibration spring isolators
- >An electronic, isochronous governor delivers precise frequency regulation.
- > Electronic engine controls and a generator microprocessor controller combine to deliver one of the most advanced control systems in today's generator market.

RATINGS: All three-phase units are rated at 0.8 power factor. Standby ratings: Standby ratings apply to installations served by a reliable utility source. The standby rating is applicable to varying loads for the duration of a power outage. There is no overload capability for this rating. Ratings are in accordance with ISO-3046/1, BS 5514, AS 2789, and DIN 6271. Prime power ratings: Prime power ratings apply to installations where utility power is unavailable or unreliable. At varying load, the number of generator set operating hours is unlimited. A 10% overload capacity is available for one hour in twelve. Ratings are in accordance with ISO-8528/1, overload power in accordance with ISO-3046/1, BS 5514, AS 2789, and DIN 6271. For limited running time and base load ratings, consult LEES. Obtain the technical information bulletin (TIS-101) on ratings guidelines for the complete ratings definitions. LEES reserves the right to change the design or specifications without notice and without any obligation or liability whatsoever.



Cummins engine Model: 4BTA3.9-G11

Main features:

· Accessory drive

Single Poly Vee belt drive for fan, alternator and water pump, with self-tension idle for minimum maintenance

· Complete rebuild ability

Cylinder block has multiple rebore capability. Service cylinder sleeves and valve guides are also available

· Compact size

Easy for installation and ready access for routine maintenance

• Filters

Fleetguard spin-on fuel filter and full-flow lubricating oil filter

· Cold start capability

Minimum ambient temperature for unaided cold start -12°C

Minimum ambient temperature for aided (with coolant heater) cold start -35°C

Engine Specifications

Engine Brand CUMMINS Engine Model 4 BTA3.9-G11 Cylinder No.& Configuration 4 cylinder Diesel L type Working Mode Turbocharged and Aftercooled (Jacket water to cooler) Bore x Stroke mm 102*120 Bore x Stroke mm 102*120 Displacement L 3.9 Compression Ratio 17.3:1 4 Rated Power kW 80 Rated Speed 1800 5 Lubrication System Splash Lubrication Lube Oil Conforms above CF class or SAE10W-30,15w-40 SAE10W-30,15w-40 Lube Oil Capacity L 10.9 Battery Capacity L 10.9 Battery Capacity L 6-QW-45(380)*2 Fuel Type Diesel:0#(Summer),- 10#(Winter),-35#(Cold) Fuel Consumption 25% load L/H 6.4 Fuel Consumption 50% load L/H 15.3 Fuel Consumption 100% load L/H 15.3 Fuel Consumption 100% load L/H 20.1			
Cylinder No.& Configuration 4 cylinder Diesel L type Working Mode Turbocharged and Aftercooled (Jacket water to cooler) Bore x Stroke mm 102*120 Displacement L 3.9 Compression Ratio 17.3:1 Rated Power Rated Speed 1800 Lubrication System Splash Lubrication Lube Oil Conforms above CF class or SAE10W-30,15w-40 Lube Oil Capacity L 10.9 Battery Capacity 6-QW-45(380)*2 Fuel Type Diesel:0#(Summer),- 10#(Winter),-35#(Cold) Fuel Consumption 25% load L/H 6.4 Fuel Consumption 50% load L/H 10.8 Fuel Consumption 75% load L/H 15.3	Engine Brand		CUMMINS
Working Mode Turbocharged and Aftercooled (Jacket water to cooler) Bore x Stroke mm 102*120 Displacement L 3.9 Compression Ratio 17.3:1 Rated Power kW 80 Rated Speed 1800 Lubrication System Splash Lubrication Lube Oil Conforms above CF class or SAE10W-30,15w-40 Lube Oil Capacity L 10.9 Battery Capacity 6-QW-45(380)*2 Fuel Type Diesel:0#(Summer),- 10#(Winter),-35#(Cold) Fuel Consumption 25% load L/H 6.4 Fuel Consumption 75% load L/H 10.8 Fuel Consumption 75% load L/H 15.3	Engine Model		4BTA3.9-G11
Compression Ratio 17.3:1	Cylinder No.& Configuration		4 cylinder Diesel L type
Bore x Stroke mm 102*120 Displacement L 3.9 Compression Ratio 17.3:1 Rated Power kW 80 Rated Speed 1800 Lubrication System Splash Lubrication Lube Oil Conforms above CF class or SAE10W-30,15w-40 Lube Oil Capacity L 10.9 Battery Capacity 6-QW-45(380)*2 Fuel Type Diesel:0#(Summer),- 10#(Winter),-35#(Cold) Fuel Consumption 25% load L/H 6.4 Fuel Consumption 50% load L/H 10.8 Fuel Consumption 75% load L/H 15.3	Working Mode		Turbocharged and Aftercooled
Displacement L 3.9 Compression Ratio 17.3:1 Rated Power kW 80 Rated Speed 1800 Lubrication System Splash Lubrication Lube Oil Conforms above CF class or SAE10W-30,15w-40 Lube Oil Capacity L 10.9 Battery Capacity 6-QW-45(380)*2 Fuel Type Diesel:0#(Summer),- 10#(Winter),-35#(Cold) Fuel Consumption 25% load L/H 6.4 Fuel Consumption 50% load L/H 10.8 Fuel Consumption 75% load L/H 15.3			(Jacket water to cooler)
Compression Ratio 17.3:1 Rated Power kW 80 Rated Speed 1800 Lubrication System Splash Lubrication Lube Oil Conforms above CF class or SAE10W-30,15w-40 Lube Oil Capacity L 10.9 Battery Capacity 6-QW-45(380)*2 Fuel Type Diesel:0#(Summer),-10#(Winter),-35#(Cold) Fuel Consumption 25% load L/H 6.4 Fuel Consumption 50% load L/H 10.8 Fuel Consumption 75% load L/H 15.3	Bore x Stroke	mm	102*120
Rated Power kW 80 Rated Speed 1800 Lubrication System Splash Lubrication Lube Oil Conforms above CF class or SAE10W-30,15w-40 Lube Oil Capacity L 10.9 Battery Capacity 6-QW-45(380)*2 Fuel Type Diesel:0#(Summer),-10#(Winter),-35#(Cold) Fuel Consumption 25% load L/H 6.4 Fuel Consumption 50% load L/H 10.8 Fuel Consumption 75% load L/H 15.3	Displacement ·····	L	3.9
Rated Speed 1800 Lubrication System Splash Lubrication Lube Oil Conforms above CF class or SAE10W-30,15w-40 Lube Oil Capacity L 10.9 Battery Capacity 6-QW-45(380)*2 Fuel Type Diesel:0#(Summer),- 10#(Winter),-35#(Cold) Fuel Consumption 25% load L/H 6.4 Fuel Consumption 50% load L/H 10.8 Fuel Consumption 75% load L/H 15.3	Compression Ratio		17.3:1
Lubrication System Splash Lubrication Lube Oil Conforms above CF class or SAE10W-30,15w-40 Lube Oil Capacity L 10.9 Battery Capacity 6-QW-45(380)*2 Fuel Type Diesel:0#(Summer),- 10#(Winter),-35#(Cold) Fuel Consumption 25% load L/H 6.4 Fuel Consumption 50% load L/H 10.8 Fuel Consumption 75% load L/H 15.3	Rated Power	kW	80
Lube Oil Conforms above CF class or SAE10W-30,15w-40 Lube Oil Capacity L 10.9 Battery Capacity 6-QW-45(380)*2 Fuel Type Diesel:0#(Summer),- 10#(Winter),-35#(Cold) Fuel Consumption 25% load L/H 6.4 Fuel Consumption 50% load L/H 10.8 Fuel Consumption 75% load L/H 15.3	Rated Speed		1800
Lube Oil Capacity L 10.9 Battery Capacity 6-QW-45(380)*2 Fuel Type Diesel:0#(Summer),- 10#(Winter),-35#(Cold) Fuel Consumption 25% load L/H 6.4 Fuel Consumption 50% load L/H 10.8 Fuel Consumption 75% load L/H 15.3	Lubrication System ·····		Splash Lubrication
Lube Oil Capacity L 10.9 Battery Capacity 6-QW-45(380)*2 Fuel Type Diesel:0#(Summer),- 10#(Winter),-35#(Cold) Fuel Consumption 25% load L/H 6.4 Fuel Consumption 50% load L/H 10.8 Fuel Consumption 75% load L/H 15.3	Lube Oil		Conforms above CF class or
Battery Capacity 6-QW-45(380)*2 Fuel Type Diesel:0#(Summer),- 10#(Winter),-35#(Cold) Fuel Consumption 25% load L/H 6.4 Fuel Consumption 50% load L/H 10.8 Fuel Consumption 75% load L/H 15.3			SAE10W-30,15w-40
Fuel Type Diesel:0#(Summer),- 10#(Winter),-35#(Cold) Fuel Consumption 25% load L/H 6.4 Fuel Consumption 50% load L/H 10.8 Fuel Consumption 75% load L/H 15.3	Lube Oil Capacity	L	10.9
10#(Winter),-35#(Cold) Fuel Consumption 25% load L/H 6.4 Fuel Consumption 50% load L/H 10.8 Fuel Consumption 75% load L/H 15.3	Battery Capacity		6-QW-45(380)*2
Fuel Consumption 25% load L/H 6.4 Fuel Consumption 50% load L/H 10.8 Fuel Consumption 75% load L/H 15.3	Fuel Type		Diesel:0#(Summer),-
Fuel Consumption 50% load L/H 10.8 Fuel Consumption 75% load L/H 15.3			10#(Winter),-35#(Cold)
Fuel Consumption 75% load L/H 15.3	Fuel Consumption 25% load	L/H	6.4
	Fuel Consumption 50% load	L/H	10.8
Fuel Consumption 100% load	Fuel Consumption 75% load	L/H	15.3
	Fuel Consumption 100% load ·····	L/H	20.1





Alternator

Type Exciter type

Voltage regulator
Insulation
Material
Temperature rise
Bearing: quantity, type
Coupling
Amortisseur windings
Rotor balancing
Voltage regulation, no-load to
full-load(with < 0.5% drift due
to temp. variation
One-step load acceptance
Unbalanced load capability

4-Pole, Rotating-Field Brushless, Permanent-Magnet, Pilot Exciter Solid-State, Volts/Hz NEMA MG1, Class H Synthetic, Nonhygroscopic 130°C, 150°C Standby 1, Sealed Flexible Disc Full 125% 60 Hz, 150% 50 Hz

3-Phase Sensing, $\pm 0.25\%$

100% of Rating 100% of Rated Standby

- NEMA MG1, IEEE, and ANSI standards compliance for temperature rise and motor starting.
- Sustained short-circuit current of up to 300% of the rated current for up to 10 seconds.
- Sustained short-circuit current enabling downstream circuit breakers to trip without collapsing the generator field.
- Self-ventilated and dripproof construction.
- Superior voltage waveform from two-thirds pitch windings and skewed stator.
- ➤ Digital solid-state.volts-per-hertz voltage regulator with ± 0.25% no-load to full-load regulation.
- Brushless alternator with brushless pilot exciter for excellent load response.

Controller





Audiovisual annunciation with NFPA 110 Level 1 capability. Programmable microprocessor logic and digital display features. Safeguard circuit protection standard. 12- or 24-volt engine electrical system capability. Remote start, remote annunciation, and remote communication options. Refer to M6-46 for additional controller features and accessories

Key Features

- > 4-line back-lit LCD text display
- > Five key menu navigation
- > Front panel editing with PIN protection
- ➤ LED and LCD alarm indication
- > Customisable status screens
- Power save mode
- > Support for up to three remote display units
- > 9 configurable inputs
- > 8 configurable outputs
- Flexible sender inputs
- Configurable timers and alarms
- > 3 configurable maintenance alarms
- Multiple date and time scheduler
- Configurable event log (250)
- Control logic facilities
- > Easy access diagnostic page
- > CAN and Magnetic Pick-up / Alt. Sensing
- > Fuel usage monitor and low fuel alarms
- Charger alternator failure alarm

- Manual speed control
- > Manual fuel pump control
- > Engine exerciser
- > "protections disabled" feature
- > kW overload protection
- Power monitoring
- Load switching (load shedding and dummy load outputs)
- Automatic load transfer
- > Unbalanced load protection
- Independent Earth Fault trip
- USB connectivity
- > Backed up real time clock
- Configurable display languages
- ➤ User selectable RS232 and RS485 communications
- > SMS Messaging (additional external modem required)
- Additional display screens to help with modem diagnostics
- Integral PLC editor



Generating Sets Standard and Optional Features

Engine

- > 4-stroke, water-cooled diesel engine
- Standard air filter
- > Standard fuel filter
- Standard oil filter
- Oil temperature sensor
- Low coolant level sensor
- > Radiator with blowing fan
- > Industrial silence
- > Fuel water separator
- Water jacket heater (optional)

Alternator

- Class H insulation
- ➤ IP23 Protection
- Automatic Voltage Regulator (AVR)
- > PMG excitation
- Single bearing alternator
- Class F or class B temperature rise (optional)
- Digital Voltage Regulator (optional)
- Double bearing (optional)
- Condensed heater (optional)
- > IP41 Protection (optional)

Electrical system

- Maintenance-free and anti-explosion battery
- > Standard breaker
- > ABB breaker (optional)
- ATS (optional)
- Battery charger (optional)
- GMS monitoring (optional)

Packing

- Engine manual
- > Alternator manual
- > Gensets operation and maintenance manual
- Tool kit

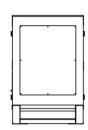
Baseframe

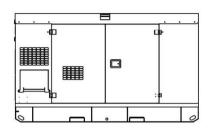
- Forklift pockets
- Pulling slots
- Earth wire protection
- > Built-in anti vibration mountings
- Fuel outlet value
- Standard fuel tank
- Enlarged fuel tank (optional)
- Separated fuel tank (optional)

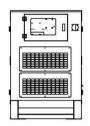
Canopy

- Weatherproof & sound-attenated canopy
- Sound-absorbing material
- Lifting lug
- Emergency stop button
- Inside silencer

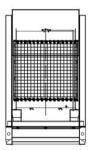
Overview Dimension & Weight

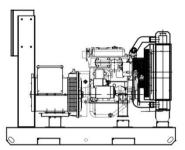


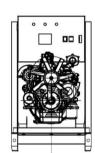




LSC96S3-6 (Silent type)					
Configuration	L= Length (mm)	W= Width (mm)	H= Height (mm)	Weight (kg)	Fuel Tank Capacity (L)
Silent Type	2452	960	1450	1280	213







LSC96E3-6 (Open type)						
Configuration	L= Length (mm)	W= Width (mm)	H= Height (mm)	Weight (kg)	Fuel Tank Capacity (L)	
Open Type	1900	940	1450	970	130	

Contact your distributor / dealer for more information

WUXI LEES POWER COMPANY LIMITED

NO.312 Highway, Luoshe Town, Wuxi, China, 214000 Tel: 86-510-85166446

Facebook: <u>www.facebook.com/leesgenerator</u> Web:<u>www.leespower.com</u>

Email: lees@leespower.com

